Gatewaying the Wireless Sensor Networks

Ming Zhu¹, Zhaoshu Tang¹, Wenlong Yue¹, Lei Wang^{1,*}, Zhenquan Qin¹, Lei Shu², Liang Sun¹

¹School of Softw are, Dalian University of Technology, China
²Guang dong Petrochemical Equipment Fault Diagnosis Key Labor atory, Guang dong University of Petrochemical Technology, China

Abstract

With the development of Internet of Things (IoT), bridging wireless sensor networks (WSNs) with other networks has become important. We divide bridging solutions into two categories: the hardw are solutions and the middlew are solutions. The hardw are solutions have both low power short distance wireless interfaces and other types of transmission interfaces, e.g. GPRS, 3G/4G, via hardw are implement tations, which is more stable and applicable for the deployed sensor networks. In the middlew are solutions, the whole system processes appropria te protocol conversion, and independence of hardw are, making it easier to be reused in different applications and networks. This paper brief y presents the implementation details and key points of each solution. Particularly, we derive the most appropria te situation for each solution from our comparisons and discussions in terms of evaluation applied to different criteria.

Received on 22 March 2016 accepted on 23 May 2016; published on 01 February 2017

Keywords: Wireless Sensor Networks, Gateway, Middlew are, Integration, Hijack, uSDC ard, VIP Bridge, GSN, 6LoWPAN Copyright © 2017 Min Zhu *et al.*, licensed to EAI. This is an open access article distributed under the terms of the Creative Commons Attribution license (http://creativecommons.org/licenses/by/3.0/), which permits unlimited use, distribution and reproduction in any medium so long as the original work is properly cited. doi:10.4108/eai.1-2-2017.152153

1. Introduction

In recent years, the IoT has attracted increasing attention from the academia as well as the industry and has been developing rapidly. It is regarded as the next generation information technology after the Internet and mobile communication networks revolution. The researchers believe that the IoT will change the way people live. When the IoT is integrated with the cloud computing or other information technologies, it can help the information system run efficiently and accurately.

The WSNs, as an important part in the IoT, is a popular research direction in this area [1]. A WSN consists of a large number of tiny nodes, which are embedded with a variety of sensors. The nodes have limited computational capabilities, communication capabilities and energy. However, when they are networked together, the aggreg ated computation and communication capacity are consider able. Determined by the characteristics of the nodes, the WSNs is mainly used in data-centric applications, as well as some applica tion-cen tric networks. For example, the WSNs can detect real-time environmental data without manual operations, and transmit the collected data to people [2]. The data plays a vital role in environmental monitoring, scientifi research and disaster prevention.

As the data collected in WSNs is usually used in upper layer applica tions, the WSNs needs to be connected with other networks, instead of operating as a stand- alone network. Nervertheless, the WSNs uses the short distance wireless communication protocol and lacks uniform standardiza tion in communication protocols. These characteristics make it difficult to transmit the data for long distance easily and conveniently without other devices. So how to transmit the data to remote servers of other networks, such as the Internet and the mobile communication networks (3G/4G, etc.), is an engineering challeng e and one of the hot topics in this area [3], which can be solved to some exten t by bridging solutions. Therefore, the bridging solutions play an important role in the integration of the WSN and other networks.

This paper presents bridging solutions and contributes as follows. First, this paper divides bridging



^{*}Corresponding author. Email: lei.w ang@dl ut.ed u.cn

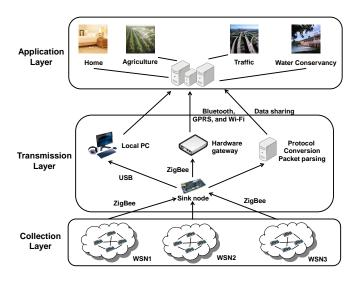


Figure 1. The different gateway architectures in WSN: the WSN1 is the normal WSN architecture without gateways; the WSN2 uses the gateway-based solutions; the WSN3 is the one using the middleware solutions.

solutions into two categories: the hardware solutions and the middlew are solutions. And it presents the implemen tation details and key points of each solution of the two categories. For hardw are solutions, we introduce the architecture design and the hardware configu ation of each solution; for middlew are solutions, we introduce the models, components and software architecture. Second, this paper evaluates the advantages and disadv antages of each solution according to different criteria, metrics or dimension. Features used to evaluate hardw are solutions are mainly mobility, ease of use, university, bandwid th, and characteristics used to evaluate middlew are solutions are mainly location, energy efficiency, consistency, transparency. Eventually, we derive the specifi suitable scenario for each solution based on the evaluation and discussion. In addition, we summarize and make comparisons on two categories of these solutions. Generally, hardware solutions are more applicable for small-scale netw orks and the quick depl oymen t in existing netw orks, while middlew are solutions have better performance in large-scale networks and the centralized control.

The rest of this paper is organized as follows: Section 2 describes the architecture of the WSNs, as well as presents the need of the bridging solutions. Section 3 and Section 4 introduce the hardware solutions and the middlew are solutionss respectively, and give a comprehensive comparison at the end of each section. Section 5 discusses the two kinds of bridging solutions mentioned in this paper and draws the conclusion, following with the future work.

2. The bridging solutions in WSN

According to the applica tion system architecture, a typical WSN applica tion includes the collection layer, transmission layer and applica tion layer (Fig. 1) [4]. Each layer has different roles in a WSN applica tion and the nodes of each laver have different characteristics. The collection layer is the basis of the entire WSN system, which consists of the most nodes of the system. It is responsible for the collection of environmen tal data. The critical research at this layer focuses on the signal detection, energy consumption and wireless communication technol ogy. The transmission layer is mainly responsible for receiving the collected data and sending the data to the sink node. Then the sink node transfers the data to the upper applica tion via the gateways using integration technol ogies. Therefore, the wireless sensor network routing protocols and integration technol ogies are very important in the transmission layer. The applica tion layer contains the applica tions, which use the sensor data for further processing and analysis. At the applica tion layer, the researchers concern about how to analyze the data better, and how to provide better user experience.

In the traditional WSNs, the sensor data from the collection layer will be sent to the sink nodes via the short distance transmission, normall y the ZigBee. And the sink node sends data to upper layer devices through the wired transmission or USB interface. Without bridging solutions, the sink nodes cannot send the collected data to distant networks, and the valuable data can only be used in the local applica tions [5]. Therefore, the WSN applica tions need an applica tion-specifi bridging solution in the data transmission [6].

As shown in Fig. 1, the bridging solutions are mainly applied at the transmission layer [7]. Instead of transmitting data to the local base station via USB interface as traditional WSN applications, the WSN applications with bridging solutions send data to remote devices through the specifi transmission interface after receiving the data collected from the sink node. These remote devices could be GPRS servers, smart phones or other intellig ent terminals. With the use of bridging solutions, the real-time sensor data from the WSN can be shared with other networks, achieving the integration.

The main functions of the bridging solutions are data forwarding, protocol conversion. Data forwarding is the basic function, which concerns more about the efficient and accurate data transmission. Protocol conversion solves the engineering challeng e of integrating WSNs with other types of networks. As the transmission protocol of the WSN is 802.15.4/ZigBee without fixe IP addresses, the gateway needs the ZigBee interface to receive the collected data and then processes the protocol conversion and the packet reassembling. Then



it transfers the reassembled data to different types of networks through specifi transmission interface, such as Wi-Fi, 3G/4G and GPRS. And the bridging solutions can be divided into two categories: the hardw are solutions and the middlew are solutions. The difference betw een the two categories is: the hardw are solutions implement the specifi hardw are architecture designs physicall y to achieve these functions, while the middlew are solutions achieve these functions by processing specifi softw are proced ures in normal WSN nodes.

3. Hardware solutions

The hardw are solutions have both ZigBee interfaces and other types of transmission interfaces with hardw are implementations (as the WSN2 in Fig. 1). After receiving the ZigBee packets from collection layer, the hardw are solutions, acting as the gateway, process the protocol conversion, and then forward the reorganized data to a specifi network through other types of transmission interfaces. This kind of solutions is stable and applicable for the networks that have been already deployed. These solutions require much hardw are support, even specifi hardw are design, which makes them difficult to be reused in other networks. With the major burden of transmission on the hot pot hardw are, this kind of solutions also has the problem of single point fail ure.

The hardw are solutions we surveyed include: the MIB-510 and MIB-600, which are the products from Crossbow Company, and they can connect the node with the host via serial port or Ethernet port [8]; the GenOS, which is a WSN node with GPRS, and it can transfer data to the remote servers directly [9]; the Hijack, an interface for mobile phones to power and communica te with the peripher al [10]; the uSDC ard, a peripher al for smart phones to access ZigBee and transfer the data via the standard SD slot [11].

3.1. MIB-510 and MIB-600

MIB-510 interface board is widely used in WSNs with MICAz, MICA2, MICA and MICA2DOT. It is one of the popular products of Crossbow Company [8], which usuall y serves as a sink node that not only aggregates data from nodes, but also transmits data to PC.

This board provides a serial interface, RS-232 (DB9 female), which is used to connect to PC or other standard platforms and provides the reprogramming function (Fig. 2). On the board, there are also a MICAz-series connector and a MICA2DOT connector that all ow the MICA2 and MICA2DOT family motes to plug in, which constitute the base station together [12]. Moreov er, MIB510 has an on-board in-system processer (ISP), which receives codes from the RS-232 serial interface and programs the mote plugged in. In

addition, the incoming and the outgoing serial packets will be monitored by the ISP. The AC Wall-Power connector on the boards provides external power supply and the JTAG port allows the JTAG pod to connect for debug ging. MIB-510 can transmit data, state information and any other types of message through bi-directional communication between clients and sensor nodes [13].

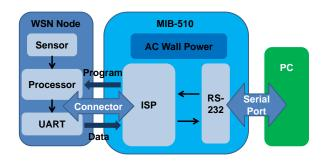


Figure 2: The architecture of MIB-510, and the MIB-600 is similar .

MIB-600 is another product made by Crossbow Company, which shares many common aspects with MIB-500 but has a greater popularity [14]. The compatibility makes MIB-600 widel y applied in WSNs.

The most significa t distinction between MIB-600 and MIB-510 is that MIB-600 connects with clients through Ethernet (10/100 Base-T) interface while MIB-500 through serial interface. With the Ethernet connection, TCP/IP protocol is used, so a unique IP address must be assigned to MIB-600, which allows it to connect with other network devices like hub, switch or PC, and we can access MIB-600 from remote servers to the sensor networks through TCP/IP protocol.

3.2. GenOS

As described above, the sensor data from WSN is collected to sink nodes. So it is the simplest way to integrate WSN with other networks to make sink nodes able to connect with other networks and deliver the data via other wireless communication technology [9].

The GenOS is a TelosB compatible wireless sensor node with GPRS. When it receives the sensor data from WSNs, it transfers the data to the buff after encoding, which is for the GPRS module. Then it sends the data stream to the remote server through GPRS. Here the GenOS acts as the gateway, bridging the WSNs and other networks.

The GenOS is a kind of modifie TelosB node [15]. It upgr ades the processer by using MSP430F5438, instead of MSP430F1611 (Fig. 3). With this modific tion, the GenOS supports more UARTs, more GPIOs, and gets more storage at the same time. A standard GenOS has a variety of interfaces and can measure various



par ameters. Users can also integrate other sensors optionall y.

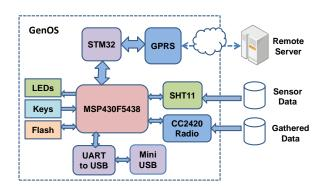


Figure 3: The structure of GenOS

As the gateway of WSN, the biggest innovation of GenOS is to attach the GPRS module to the standard TelosB node [16]. Since the GPRS module requires initializa tion, there is a proprietary module for the management of the GPRS module. In order to simplify the TinyOS program and manual operations, the GenOS extends the TelosB node with the auxiliary processor STM32 for the GPRS module initializa tion and control [17]. The main processor MSP430F5438 communicates with the STM32 through the serial port. The STM32 processor is responsible for the power supply and management information control of the GPRS module. In STM32, the low-power control is implemen ted, and users can control the GPRS module standby. When MSP430F5438 receives sensor data, it establishes a connection to STM32 initia tively, and then sends the commands and data to STM32 through the serial port. After receiving the data, the STM32 will control the GPRS module to transfer the data to the specifi remote server. All the data transmission and control is transparen t to the user.

3.3. Hijack

Hijack is proposed by Ye-Sheng Kuo *et al.*, [10]. It is an interface using the headset pot to power and communicate with external peripher als. The headset port is a truly open interface in mobile phones, making it easy to use. The Hijack supplies power delivery and data transmission, and allows the mobile phones to integrate with various peripher als.

The Hijack has two main parts: the energy harvesting circuit and the microcon troller. The energy harvesting circuit uses lever circuit to generate power [18], and microcon troller generates encoded signals according to the received data from UART connected with the sink node. And the mobile phones sample these signals and decode them to digital data stream. This whole process is bi-directional, which means the mobile phones can

also send commands to the peripher als via the Hijack interface.

The standard four-core headset port consists of the left channel, the right channel, the common ground ring and the microphone (Fig. 4). In Hijack, the left channel transfers data from the mobile phone to the microcon troller, the right channel and the common/ground ring provides AC power to the energy harvester and the microphone provides the encoded data from the microcon troller to the mobile phone.

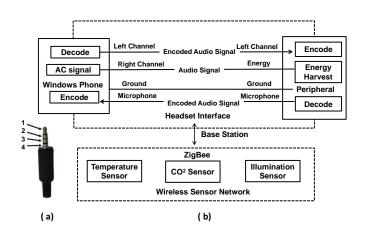


Figure 4: (a): The headset plug and pinout: (1) left earphone (tip), (2) right earphone (ring), (3) common/ground (ring), (4) microphone (sleev e). (b): The structure of Hijack system.

It is a big challeng e to obtain energy from the headset port and convert it with high conversion efficiency [19]. The headset outputs a low voltage signal, which is even lower than the typical transistor's threshold voltage. So it is necessary to use energy harvesting circuit to convert it to a higher voltage signal. In Hijack, the energy harvesting circuit consists of a stepup micro- transformer, a FET-based rectific tion, some (par allel) blocking Schottky diodes and some fi ter capacitors [20]. The key design, the micro- transformer, lev erages a recently introd uced device for f y backing and step-up in energy harvesting applica tions. With this design, the energy harvester can suppl y 7.4 mW voltage and the transfer scheme offers 8.82 kb bandwid th, which satisfie the interface in iPhone.

The other engineering challeng e is to provide bidirectional communication between the mobile phone and the microcon troller [21]. To achieve this goal, the microcon troller needs to implement both the modulator function and the demodulator function. The Hijack uses the well-established Bell 202 signaling technique at a lower data rate of 0.3 kbps. At the digital level, the Hijack uses low-voltage RS-232 signaling to generate a virtual universal asynchronous receiver/tr ansmitter (UART) abstraction over the audio serial bit stream.



The applications use the UART receiver and transmitter peripher als for the main communication interface. Other microcontroller peripher als connect with the UART via the pins of both the reception unit and the transmission unit for more processing.

3.4. uSDCard

The uSDC ard is abbrevia ted from universal Sensor Data card, which is developed by the Research Center of Nokia [11]. It is used for accessing WSNs through smart phones with standard SD memory card slots. With the use of the uSDC ard, users can monitor the states of the WSNs, collect the sensor data and even send commands to a specifi node [22].

The uSDC ard is an SD-based universal sensor data entry card with RF function. The uSDC ard is completel y compatible with normal SD memory card slots with standard physical and logical interfaces. So it is totall y plug-and-pla y. Any device with an SD card slot can support a uSDC ard directly without other drivers, regardless of the platform and the fil system [23]. The SD Interface offers basic functions of SD card, such as reading and writing data, executing commands, and transferring the data. It is platform-independen t and reprogrammable to adapt to various applica tions of WSNs. And the RF Part helps the uSDC ard access WSNs as a gateway. The uSDC ard can transfer the data received to the buffer for further process through various RF chips, such as ZigBee, Bluetooth, GPS, and Wi-Fi.

The hardw are implement ations of uSDC ard consist of two data paths [24]. The firs path transmits data between the WSNs and the host; the other is responsible for the memory control as normal SD card. The Data Path Selector transfers data between Radio transceiv er/Memory and the host according to the address. Through the analysis of the address, the Data Path Selector chooses a data path to transfer data.

In the implement ation of the uSDC ard, a Special "File System" is designed to differentiate flas operation and RF operation, which appears to be the firs data path between WSN and the host mentioned above [25]. The Special "File System" stores the file of WSNs in the FAT region with the table of names and addresses, without certain data. It is the key method of the communication between hosts and WSNs. When a host wants to get data from WSN, it sends the read operation to the virtual fil system. According to the names and addresses carried by the operation, the fil system gets the data from the specifi node with the RF module. And then it transfers the data to the host through a FIFO Queue. With this method, the data operations all depend on the fil system, which is performed independent ly.

3.5. Comparisons

We evaluate and compare hardware solutions mentioned above on the basis of the following criteria (TABLE 1): data source, network role, up-lev el device, mobility, ease of use, bi-direction, university and bandwid th. In the following discussion, we present a comprehensiv e discussion on the data source and the uplev el device.

Data source/Up-level device. Data source and up-lev el device mean where the gateway receives the raw packets from and where the gateway sends the packets to. The MIB-510/600 requires to be connected with the sensor node, typicall y the base station, to receive the raw packets and send the packets to the serial port or the Ethernet port. Both of them are used for the data transmission without extra operations. However, the GenOS and the uSDC ard can receive the raw data through the embedded module with RF function directl y. They are responsible for both data collection and transmission. The Hijack offers the basic function of connection, so it is considered to be an "Interface". But all functions need specifi device support and UART programming.

Mobility. In our discussion, mobility is the ability for remote data sharing, and it is the key criterion to the hardw are solutions. As described above, the MIB-510/600 should be connected to the Serial/Ethernet port with the wired connecting, which limits its mobility. Nevertheless the other three solutions can be used to connect with smart phones or GPRS servers, which means the users can use these solutions for remote transmission though wireless connection.

Ease of use. Ease of use refers to the ability for rapid deployment and extension. The MIB-510/600, as a product of Crossbow Company, is totall y plug-and-play, providing high-lev el ease of use. The GenOS can access the network and get the packets directly. Users can receive the packet in GPRS server simply. The uSDC ard is basicall y the same, as it can receive the packets conveniently. But users need to program in the smart phone for parsing the packet. The Hijack, as an interface, requires UART programming operations, which causes some difficulties to users.

Bi-direction. Bi-direction communication concerns about whether the solution can send packets to the network in addition to receiving data from the network, and this is the key point for network management. The MIB-510/600 has the mature bidirection communication. The data can be transmitted in two ways at the same time. The GenOS and the uSDC ard are embedded with RF modules, supporting bi-direction communication function like normal nodes through peer to peer communication. The Hijack has the interface of bi-direction communication, which



Table 1. Comparison of the nardware solutions					
	MIB-510	MIB-600	GenOS	Hijack	uSDC ard
Data source	Terminal	Terminal	Embedded	Terminal	Embedded
Up-lev el device	Serial	Ethernet	GPRS serv er	Headset port	SD reader
Mobility	Low	Middle	High	High	High
Ease of use	High	High	High	Low	Middle
Bi-direction	High	High	High	Middle	High
Univ ersity	High	High	Low	Middle	High
Bandwid th	Middle	Middle	Low	Low	High

Table 1. Comparison of the hardware solutions

needs extra UART connection and signal processing according to specifi applica tions.

University. University makes the solution compatible with different wireless protocols, packets formats and client platforms. The MIB-510/600 and the uSDC ard can select an optional terminal on the radio transceiv er board as data source, which makes them adapt to different network environments. The Hijack can support various networks, but it needs more configu ation and UART connection. The GenOS receiv es data from embedded modules, which limits its university.

Bandwidth. In our discussion, we use the bottleneck bandwid th as the metric to evaluate the entire gateway system. In the MIB-510/600, the interface bandwid th betw een RS-232 and PC can reach 115.2 kbps/10 Mbps. But the bottleneck is the bandwid th of data from a mote to the ISP via the connector, and its physical bandwid th is 115.2 kbps theoreticall y. The GenOS is restricted by the upstream bandwid th to the GPRS server, which only has 19.2 kbps physical bandwid th. In Hijack, the main bottleneck is smart phones' audio sampling rate, which makes its theoretical bandwid th is 22 kbps. The uSDC ard supplies fast data transmission via a standard SD interface, so the bottleneck is the embedded RF module. It can theoreticall y provide the highest bandwid th, depending on wireless communication protocols.

From the comparison above, we can get the idea about the appropria te scene and application for each hardw are solution. The MIB-510/600 and the GenOS are more applicable for the rapid deployment within existing networks. The MIB-510/600, as a product, provides convenience and university of the highest level. The GenOS can support remote data transmission and remote management of the network via GPRS module, but can only be used in the network compatible with its embedded RF module. The uSDC ard and the Hijack can be easily connected with the smart phone, providing better mobility. The uSDC ard has higher bandwid th and the Hijack is more universal as a peripher al device using standard headset port. However, the Hijack needs extra UART connection and signal processing, making it hard to use.

4. Middleware solutions

The middlew are solutions are located between the transmission layer and the application layer theoreticall y (as the WSN3 in Fig. 1). In this solution, the entire system needs to process appropriate protocols, typicall y the IP protocol. After protocol conversion, the data packet has already been able to be recognized in networks of other types. So the sink node only processes the data transmission and sends the data to the designated device. The middlew are solutions need more cooperation betw een nodes, instead of burden on the gateway. This kind of solution requires less hardware support and is easier for the reuse of different applications and networks, but the efficiency is relatively low.

The middlew are solutions include: the VIP Bridg e integrates the WSN and the traditional IP-based netw ork using mapping table and virtual IP; the GSN is a flexibl middlew are for the rapid depl oyment and the netw ork integrations with declar ative specific tions; the IP-based solution focuses on the integration of IP stack and WSN using the adapta tion layer, one of whose famous implement tation is 6LoWPAN; the data storage based solution uses softw are implement tation to regard the host as the data source for data storage and data sharing.

4.1. VIP Bridge

VIP Bridge [26] is a bridge-based middlew are to integrate WSNs with the traditional IP-based networks. Through this virtual network, users can obtain the data from specifi sensor nodes directly and easily.

In the future network, each network device, with unique IPv6 address, shoul d provide pervasive accessibility and mobility for users [27]. Internet users should be able to access and use the services provided by heterog eneous wireless networks transparently, which can be achieved easily by the VIP Bridge. The VIP Bridge maps the node ID in WSNs with IP address inside the bridge. And the IP address of each node will be stored in the bridge as a virtual IP address,



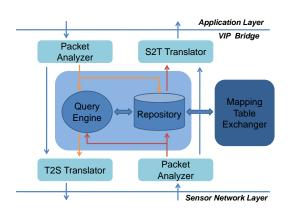


Figure 5. Components of VIP Bridge.

but not just be physicall y deployed on the sensor node. Packets that come from one side will be translated into corresponding packet formats and sent to another side via the VIP Bridge. The packet routing is based on the virtual IP address and the original IP address.

The VIP Bridge (Fig. 5) is composed of two Packet Analyzers, a Repository and a Mapping Table Exchang er. One Packet Analyzer is TCP/IP Network to Sensor Networks Packet Translator (T2S) and the other is Sensor Networks to TCP/IP Network Packet Transla tor (S2T). They analyze and transla te packets from the applica tions and the WSN respectively. A Repository is physicall y located in the VIP Bridge, which stores all this information the packet analyzers processed. The VIP Bridg e will map these different kinds of information. After packet analysis, query packets are sent to Query Engine to compose the new packet format. The Mapping Table Exchang er component exchanges the mapping tables between different VIP Bridg es, and integrates all the VIP Bridg es in this way. And here the XML is a proper way to express the Mapping Tables for its independence of any operating systems or protocols [28].

In the Z-IP project [29], Lei Shu *et al.*, implemen ted the VIP Bridg e using the existing famous ZigBee as the routing protocol in WSNs. In this project, each sensor node has its own unique identity, the node ID. The VIP Bridg e assigns global unique IPv6 address for each sensor nodes in Repository. By doing the mapping, the Internet users can easily fin the specifi sensor node and get the data through the corresponding IP address and ZigBee address. When the VIP Bridg e receives the data query from the IP netw ork, it will search the mapping table to get the node ID. And then it creates another packet for ZigBee routing in sensor netw orks. After querying, packets originall y came from the WSN can also follow the same proced ure to be sent back to users of IP-based netw orks.

4.2. Global Sensor Networks

The Global Sensor Networks (GSN) is a flexibl middlew are for the rapid deployment and network integration [30]. It abstracts from the underlying heterog eneous sensor network and enables the dynamic adaption of the system configu ation during runtime with minimal effort. It provides the support for sensor node mobility and distributed query processing.

The GSN targets at flexibl configu ations and the integration with the existing approaches, through the way of abstr action and distributed query support. With the GSN, the sensor nodes can use the specifi routing algorithms to deliver the sensor data to the sink node like normal WSN applications [31]. Then the sink node connects with the base computer via a software wrapper conforming to the GSN API. On the upper level of this physical layer, the GSN provides so-called virtual sensors. They abstract from implementation details of accessing to sensor data and the data stream received from sensors directly or other virtual sensors. The GSN takes a general view and provides API for query processing and management infrastructure with a declar ative languag e interface. The GSN takes a peerto-peer perspectiv e, which supports relational queries using SQL.

Architectur all y, the GSN adopts a service-orien ted view on sensor networks [32]. In this view, the sensor networks are considered as abstract types of services, which perform a sensing task and provide a specifi type of data. The sensor services are published through Zigbee networks based on their properties. Applications can discover sensor networks using the registry and access sensor networks by a standard data access interface.

The key abstraction in the GSN is the virtual sensor, which can be any kind of data producer. A virtual sensor have any number of input data streams and produces exactly one output data stream based on the input data streams [33]. The virtual sensor enables the user to declar atively specify sensors and combina tions for the specifi applica tion complexity. To support rapid deployment, these properties of virtual sensors are provided in a declar ative depl oyment descriptor, which is specifie in the virtual sensor specific tion in XML. The input and output stream specific tions provide various attributes for the control of the data processing, which is specifie in SQL. Then the SQL query optimiza tion and planning techniques can be directly applied, making the GSN easy to use and promote.

The GSN uses a container -based architecture to manage the virtual sensors [34]. With the declar ative specific tions, the virtual sensors can be deployed and reconfigure in GSN containers at run time. Communication and processing among different GSN



containers is performed in a peer-to-peer structure through standard protocols. The GSN dynamicall y instantiates the new virtual sensor based on this synthesized description when a new sensor node is detected by the GSN. And all local and remote processing dependen t on the new sensor is executed in the run time.

4.3. IP based solutions

With the Internet being widel y used, resent studies make efforts on integrating WSNs with the Internet [35]. So the deployment of the IP stack within WSNs, which is the so-called IP based solutions, attracts more attention from the academia [36]. With the use of IP, WSN nodes can communicate with the IP-based devices directly. The end-to-end communication provides much greater flexibilit and robustness in deployment. These features are important to bring the Internet into a new generation.

In order to implement IP over WSN, there are several technical challeng es to deal with [37], which can be mainly identifie as: large header overhead, lack of transport protocol limited energy, limited bandwid th. Among these challeng es, the key point is the large header overhead, because it makes the payload too small and the transmissions inefficient. So it is necessary to use an adapta tion layer to fragment the IP data packet and compress the IP packet header. In the layered architecture, the adapta tion layer is betw een the MAC layer and the netw ork layer as show in Fig. 6. And the two functions of the adapta tion layer are the fragmentation of IP datagram and the header compression [38].




Figure 6: The IP stack with the adapta tion layer

Fragmen tation is the basic mechanism provided by the adapta tion layer [39]. When the data packets cannot fi the 802.15.4 MAC frame payload size, the packets are fragmen ted into multiple link-layer frames. It simply provides the ability to encode a datagram, but not includes the end-to-end recovery of the lost fragmen ts.

Since the f ow path chang es frequen tly, the header compression techniques using in the traditional IP stack



are not applicable for WSNs, which requires to develop a new efficient header compression technique. In the IP stack over WSN, there are two main strategies: one is eliding the redundant information, which can be got in the link layer or the netw ork layer, like the payload length and the IP version; the other way is assuming common values for header fie ds and definin compact forms of those values.

4.4. Data storage based

Gener all y, sensor data from the non-gateway WSN is usuall y used in the local application. In other words, it is difficult for other applications to use the data. However, a data set can support several different researches simultaneousl y. Therefore, it is intuitive to come up with an idea that the data source should be preserved as an intermediate result in a particular format for reusing.

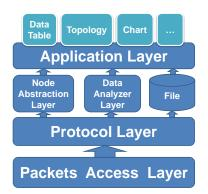


Figure 7: The model of the data storage technique in WSN.

The gateway in a network serves as the access point for the network, focusing on the network integration. But from the perspective of data sharing, the data storage in a specifi device can also achieve the function of a gateway [40]. In TinyOS, Serial Forwarder is a tool which allows other applica tions to connect over TCP/IP stream to use the data source. Here the Serial Forwarder acts as the gateway, supporting the data reuse.

There have already been models to translate data to a specifi format (e.g. XML) as the intermedia te resul t, making the data platform independen t. This model could be divided into fi e layers, each of which is independen t (Fig. 7). The lowest layer, called Packets Access Layer, is mainly responsible for receiving the raw data from other devices. This layer is similar to the collection layer in WSNs. The upper layer is Protocol layer, which is usuall y used for packet parsing. Users can choose different protocols according to different purposes and conditions. No matter which protocol is used, it should complete several functions, like packets parsing, packets verifying, and error

Table 2. Comparison of the Wildulewale solutions							
	VIP	GSN	IP-based	Data storage			
	Protocol conversion	Virtual sensor	Adaption layer	Packet parsing			
Main Feature	Mapping table	Declar ative specific	tions IP overlay WSN	Data fusion			
	Virtual IP	Netw ork integration	on 6Lowpan	Data source			
Location	Gatew ay	PC	Mote	PC			
Energy efficiency	Middle	High	Low	High			
Consistency	Middle	High	Middle	High			
Transparency	High	High	High	Middle			
Direct accessibility	High	Low	High	Low			
Ease of use	High	Middle	Low	Middle			

Table 2. Comparison of the Middleware solution
--

Table 3. Hardware solutions vs. Midd	leware solutions
--------------------------------------	------------------

	Hardw are solutions	Middlew are solutions
Implemen tation	Hardw are	Softw are
Concen trate on	Data sharing and usage of data	Netw ork integration
Platform independence	Platform independen t	Depend on specifi platform
Terminal access	Direct access via point to point communica tion	Needs intermedia te device to process
Impact on original network	Almost no impact	Need to adjust to meet the requiremen t for t
Reuse in other networks	Hard to reuse for the embedded device	Protocol and communication transparent for
Extra man ual operation	Plug-and-pla y	Data format setting and specifi softw are c
Efficiency	Directl y raw data transmission	Packag e operation and more overh
	•	

packets discarding. Next layer is designed to store the intermedia te resul t. Two tasks must be done in this layer: one is to decide which format is used for data storage; the other is to transla te the data received from the lower layer and preserve the data. Other two layers are data processing layer and applica tion layer, which we do not focus in this paper.

The Longhui Ma *et al.*, implemen ted this method in a softw are called NetViewer, which can save intermedia te data and acts as the data source [41]. This tool uses the fi e layer model and data fusion technology. The NetViewer sets the format according to the demand of users and an XML fil will be produced during this proced ure. And then it receives the data from different sources and then the packets are translated with the format define in protocol layer previously, the NetViewer displays the data to clients in various ways. User can get the topology graph and the status of the network through GUI.

4.5. Comparison

The same as above, we evaluate and compare the middlew are solutions according to the following criteria (TABLE 2): location, consistency, transparency, energy efficiency, direct accessibility and ease of use. Since the energy efficiency is directly related to the location where the middlew are is deployed, we comprehensively discuss these two criteria. And in the table, we also list the main features of each solution,

aiming to present an intuitive distinction between them.

Location. Location refers to where the middlew are is deployed, and it plays an important role in the energy efficiency. Here we consider more about and energy consumption in sensor nodes. The GSN and the data storage are usually applied in the PC client, guaranteeing them the best energy efficiency without extra energy consumption. The VIP Bridge is applied in the gateway, and the IP-based solution runs the IP protocol in normal sensor nodes. These two solutions will increase the energy consumption in the sensor nodes, which reduces the efficiency.

Consistency. Consistency is the ability to be compatible with different platforms and protocols. The feature makes the middlew are easily be extended and modified The VIP Bridg e and the IP-based solution are based on the IP stack, supporting all the IP-based networks. But beyond the IP stack, these two solutions need some chang es. The GSN has high consistency in terms of the use of declar ative specific tions, providing different networks with a unifie platform. The data storage solution gets the data stream from the terminal and parses the packets according to the manual setting, which makes it consistent with different network environments.

Transparency. Transparency is a key feature in the middlew are. The users are able to use the services



without knowing the under lying implementation. The data storage solution parses the packets according to the manual settings, and sends the processed packets to the users as data forwarder. It means all the processes need the participation of users. However, when the other three middlew ares have been applied, they can provide service automatically to achieve transparency of a higher level.

Direct accessibility. Direct accessibility enables users to directly access a specifi node and process necessary oper ations. Mean while, it requires every node to iden tify itself by a unique node ID or an IP address. The VIP Bridg e and the IP-based solution are totally based on IP, supporting the direct access to every node in the netw ork through IP addresses. Differently, the GSN and the data storage solution concern more about the netw ork integration and the data collection, providing few oper ations for the direct node access. Users can only get the information of the node through GUI.

Ease of use. To achieve the ease of use, bridging solutions should be user-friendly. They should provide interfaces for users to deal with the early stage configu ation and visit complex heterog eneous resources of the system. In the VIP Bridge, users only need to set the address mapping table in applica tion layer. In the GSN and the data storage solution, it is required to configur the middlew are by using XML for the rapid depl oyment. And in the IP based solution, the IP stack module should be added to the applica tions, which needs more manual operations.

Through the comparisons, it shows that the GSN solution is more like a network integration method instead of a data sharing method, so it is more applicable to provide large-scale networks with rapid deployment and convenient management. The VIP Bridge, as a traditional middlew are for address mapping, supplies network integration and data sharing. Users only need to set simple configu ation in normal scenes and applications. But now it only supports the IP stack, which limits its usag e. The data storage solution, as a middlew are based on the data storage and packet parsing, can be used as the data source for different kinds of clients. It is more applicable to provide service for the crossplatform applications, and the data needs to be shared in different platforms. However, the IP-based solution seems hard to use. For the reason of lack of address, limited computational capabilities and memory resources on nodes, it is unreasonable and unprofitabl in recent applications. But it should be noticed that, with the widel y use of IPv6, it is expected to integrate the WSN with the Internet in the future. This solution guarantees flexibilit and scalability of a higher level. So it is open to discussion now, and needs more work to be done.

5. Discussion

As mentioned above, this paper focuses on the bridging solutions used in the integration, which fall into two categories: hardware solutions and middlew are solutions (TABLE 3).

Gener all y speaking, hardw are solutions are more applicable for the rapid deployment of small-scale network, or to be the supplement for the existing network. They can provide efficient data transmission conveniently without additional packet load. And they will not change the internal structure of the existing networks. Moreover, this kind of gateway can be connected with the mobile device easily, especially the smart phones. However, middlew are solutions supply higher standardized and higher universal service, which makes them more applicable for the depl oyment of the large-scale networks in the early stage. In addition to achieving data sharing, this kind of bridging solutions supports the integration of different kinds of networks, providing unifie solution for management. Each of the various solutions has its own characteristics in terms of the transmission mode, the data transmission rate and the cost. Users are supposed to select proper method depending on specifi applica tion according to the features described in the comparison part above.

6. Conclusion

This paper focuses on the solutions to integrate betw een the WSNs and other netw orks, which is a key challeng e in IoT. Based on the role in the whole netw ork and the way of implementation, we divide the main bridging solutions into two categories: hardw are solutions and the middlew are solutions. In this paper, we present the implementation details and key points of each solution and evaluate the advantages and disadvantages according to different criteria. We aim to describe the most applicable scenes and applications for each solution through the comparisons and discussions with our best efforts.

The future applica tions will contain more manag ement component for the sensor nodes. This function requires the full-d uplex bridging technol ogy, which raises big challeng es to the wireless transmission channels. At the same time, the researchers shoul d concern more about the different ways to access WSNs. The more ways there are, the easier it is to integrate WSNs with other networks. It needs great concerns on universal interfaces used in the smart phones, such as Bluetooth and Wi-Fi, which will significatly enhance the mobility of WSNs application. In WSNs, the energy consumption problems have to be considered, so designing the energy saving bridging solutions is an important direction. Finall y, with the use of bridging solutions, it needs to avoid single point fail ure problem. And it is



necessary to guar antee the bridging security including the softw are security and the hardw are security .

Acknowledgment

This work is partiall y supported by the Natural Science Founda tion of China under Grant No. 61070181, Grant No. 60903153 and Grant No. 61170296 and is a research gift by Nokia Research Center. The whole uSD Research Group of Nokia Research Center gives our work great help, thanks for their technol ogical supporting. Special thanks to Jin Cheng, Zhang Tianyu and Zhao Jing for their revision and insightful comments.

References

- I. Akyil diz, W. Su, Y. Sankar asubr amaniam, and E. Cayirci, "Wireless sensor networks: a survey," in *Computer networks*, 2002.
- [2] K. Crowley, J. Frisby, S. Murph y, M. Roan tree, and D. Diamonda, "Web-based real-time temperature monitoring of shellfis catches using a wireless sensor network," in *Sensors and Actuators. A, Physical*, 2005.
- [3] D. Estrin, R. Govindan, J. Heidemann, and S. Kumar, "Next century challeng es: Scalable coordination in sensor networks," in *Proceedings of the 5th annual* ACM/IEEE international conference on Mobile computing and networking. ACM, 1999, pp. 263–270.
- [4] R. C. Shah, S. Roy, S. Jain, and W. Brunette, "Da ta mules: Modeling a three- tier architecture for sparse sensor netw orks," in *Ad Hoc Networks Journal*, 2003.
- [5] H. Dai and R. Han, "Unifying micro sensor networks with the internet via overlay networking [wireless networks]," in *Local Computer Networks*, 2004. 29th Annual IEEE International Conference on. IEEE, 2004, pp. 571–572.
- [6] P. Mohan ty, "A framew ork for interconnecting wireless sensor and ip networks," in Personal, Indoor and Mobile Radio Communications, 2007. PIMRC 2007. IEEE 18th International Symposium on. IEEE, 2007, pp. 1–3.
- [7] K. Emar a, M. Abdeen, and M. Hashem, "A gatew ay-based framew ork for transparent interconnection betw een wsn and ip network," in *EUROCON 2009, EUROCON'09. IEEE*. IEEE, 2009, pp. 1775–1780.
- [8] V. Tang, Y. Zheng, and J. Cao, "An intelligent car park management system based on wireless sensor networks," in *Pervasive Computing and Applications, 2006* 1st International Symposium on. IEEE, 2006, pp. 65–70.
- [9] D. Guinard and V. Trifa, "Towards the web of things: Web mashups for embedded devices," in Workshop on Mashups, Enterprise Mashups and Lightweight Composition on the Web (MEM 2009), in proceedings of WWW (International World Wide Web Conferences), Madrid, Spain, 2009.
- [10] Y. Kuo, S. Verma, T. Schmid, and P. Dutta, "Hijacking pow er and bandwid th from the mobile phone's audio interface," in *Proceedings of the First ACM Symposium on Computing for Development*. ACM, 2010, p. 24.
- [11] C. Jiang, N. He, Y. Ren, C. Chen, and J. Ma, "usd: universal sensor data entry card," in *Consumer Electronics, IEEE Transactions on*, 2010.

- [12] D. Jea and M. Srivastava, "Channels characteristics for on-body mica2dot wireless sensor networks," in *Proc. Mobiquitous*, 2005.
- [13] J. Mache, C. Allick, J. Charnas, A. Hickman, and D. Tyman, "Sensor network lab exercises using tinyos and micaz motes," in *Proceedings of the International Conference on Pervasive Systems and Computing (Las Vegas, NV.* Citeseer, 2006.
- [14] N. O'Donoughue, S. Kulkarni, and D. Marzella, "Design and implementation of a framework for monitoring patients in hospitals using wireless sensors in ad hoc configu ation," in *Engineering in Medicine and Biology Society*, 2006. EMBS'06. 28th Annual International Conference of the IEEE. IEEE, 2006, pp. 6449–6452.
- [15] J. Polastre, R. Szew czyk, and D. Culler, "Telos: enabling ultra-low power wireless research," in *Information Processing in Sensor Networks*, 2005. IPSN 2005. Fourth International Symposium on. Ieee, 2005, pp. 364–369.
- [16] Q. Zhu, R. Wang, Q. Chen, Y. Liu, and W. Qin, "Iot gatew ay: Bridgingwireless sensor netw orks into internet of things," in *Embedded and Ubiquitous Computing (EUC)*, 2010 IEEE/IFIP 8th International Conference on. Ieee, 2010, pp. 347–352.
- [17] J. ZHAO and Q. LI, "Design of gprs-based heating network remote control system," *Control and Instruments in Chemical Industry*, 2012.
- [18] A. Sample, D. Yeager, P. Powledg e, A. Mamishev, and J. Smith, "Design of an rfid-base battery-free programmable sensing platform," *Instrumentation and Measurement, IEEE Transactions on*, vol. 57, no. 11, pp. 2608–2615, 2008.
- [19] J. Gummeson, S. Clark, K. Fu, and D. Ganesan, "On the limits of effective hybrid micro-energy harvesting on mobile crfi sensors," in *Proceedings of the 8th international conference on Mobile systems, applications, and services.* ACM, 2010, pp. 195–208.
- [20] Y. Ramadass and A. Chandr akasan, "An efficient piezoelectric energy harvesting interface circuit using a bias-fli rectifie and shared inductor," *Solid-State Circuits, IEEE Journal of*, vol. 45, no. 1, pp. 189–204, 2010.
- [21] E. Koutroulis, K. Kalaitzakis, and N. Voulgaris, "Dev elopment of a microcon troller -based, photov oltaic maximum power point tracking control system," *Power Electronics, IEEE Transactions on*, vol. 16, no. 1, pp. 46–54, 2001.
- [22] C. Chen, X. Zhang, J. Zhang, and Y. Tang, "usd card: a plug&pla y solution for mobile device to access wireless sensor networks," *Wireless Algorithms, Systems,* and Applications, pp. 354–365, 2011.
- [23] W. Yue, L. Wang, M. Zhu, Z. Qin, L. Shu, and C. Chen, "Poster: A green solution for intelligent metropolitan heating system with usdcard," in *MobiSys*, 2011.
- [24] S. Group *et al.*, "Sd memory card simplifie specifica tions, part 1, physical layer specific tion," *2th version edition*, 2006.
- [25] M. Corporation, "Microsoft extensible fir ware initiative fat32 fil system specific tion," 1th version edition, 2000.
- [26] S. Lei, H. Xu, W. Xiaoling, Z. Lin, J. Cho, and S. Lee, "Vip bridg e: Integrating several sensor networks into



one virtual sensor network," in Internet Surveillance and Protection, 2006. ICISP'06. International Conference on. IEEE, 2006, pp. 2–2.

- [27] G. Legg, "Beyond 3g: The changing face of cellular," 2005.
- [28] F. Curber a, F. Leymann, T. Storey, D. Ferguson, and S. Weer awar ana, Web services platform architecture: SOAP, WSDL, WS-policy, WS-addressing, WS-BPEL, WS-reliable messaging and more. Pren tice Hall PTR, 2005.
- [29] J. LeiShu, S. Lee, M. Hauswirth, and L. Zhang, "Vip bridg e: leading ubiquitous sensor networks to the next generation," *Journal of Internet Technology*, vol. 8, no. 3, p. 2, 2007.
- [30] K. Aberer, M. Hauswirth, and A. Salehi, "The global sensor networks middlew are for efficient and flexibl depl oyment and interconnection of sensor networks," *Swiss Federal Institute of Technology, Lausanne (EPFL), Tech. Rep*, 2006.
- [31] L. Shu, M. Hauswirth, L. Cheng, J. Ma, V. Reynol ds, and L. Zhang, "Sharing worldwide sensor network," in Applications and the Internet, 2008. SAINT 2008. International Symposium on. IEEE, 2008, pp. 189–192.
- [32] M. Sgroi, A. Wolisz, A. Sangiov anni-Vincen telli, and J. Rabaey, "A service-based universal application interface for ad hoc wireless sensor and actuator networks," *Ambient Intelligence*, pp. 149–172, 2005.
- [33] M. Cherniack, H. Balakrishnan, M. Balazinska, D. Carney, U. Cetin temel, Y. Xing, and S. Zdonik, "Scalable distributed stream processing," in *Proc. Conf. on Innovative Data Syst. Res*, 2003.
- [34] K. Aberer, M. Hauswirth, and A. Salehi, "Infr astructure for data processing in large-scale interconnected sensor

networks," in Mobile Data Management, 2007 International Conference on. IEEE, 2007, pp. 198–205.

- [35] M. Durvy, J. Abeill, P. Wetterwald, C. O'Flynn, B. Leverett, E. Gnoske, M. Vidales, G. Mulligan, N. Tsiftes, N. Finne *et al.*, "Making sensor networks ipv6 ready," in *Proceedings of the 6th ACM conference on Embedded network sensor systems*. ACM, 2008, pp. 421– 422.
- [36] M. Islam and E. Huh, "Sensor proxy mobile ipv6 (spmipv6) ala novel scheme for mobility supported ipwsns," Sensors, vol. 11, no. 2, pp. 1865–1887, 2011.
- [37] J. Rodrigues and P. Neves, "A survey on ip-based wireless sensor network solutions," *International Journal* of Communication Systems, vol. 23, no. 8, pp. 963–981, 2010.
- [38] H. Kim, "Protection against packet fragmentation attacks at 6lowpan adaptation layer," in Convergence and Hybrid Information Technology, 2008. ICHIT'08. International Conference on. IEEE, 2008, pp. 796–801.
- [39] A. Ludovici, A. Calveras, and J. Casademon t, "Forwarding techniques for ip fragmen ted packets in a real 6lowpan network," *Sensors*, vol. 11, no. 1, pp. 992–1008, 2011.
- [40] K. Ahmed and M. Gregory, "Techniques and challeng es of data centric storage scheme in wireless sensor network," *Journal of Sensor and Actuator Networks*, vol. 1, no. 1, pp. 59–85, 2012.
- [41] L. Ma, L. Wang, L. Shu, J. Zhao, S. Li, Z. Yuan, and N. Ding, "Netview er: A universal visualization tool for wireless sensor networks," in *GLOBECOM 2010, 2010 IEEE Global Telecommunications Conference*. IEEE, 2010, pp. 1–5.

