3GPP Spectrum Access Evolution Towards 5G

Michal Szydelko^{1,*} and Marcin Dryjanski²

¹ Movilo Ltd., Milostowska 8/9, 51-315 Wroclaw, Poland

² Grandmetric Ltd., Malta Office Park, Baraniaka 88E/F, 61-131 Poznan, Poland

Abstract

The ever-increasing needs for more spectrum resources, and the emerging new Radio Access Technologies under the 5G umbrella add to the complexity of the Spectrum Toolbox in mobile networks landscape. This article covers 3GPP LTE evolution from Release 8 up to the Release 14, which deals with the LTE-Advanced Pro enhancements. A collection of available frequency bands, spectrum aggregation mechanisms, licensing and duplexing schemes, as well as spectrum sharing and refarming techniques is described. With such a classification, Spectrum Toolbox is defined and its evolution directions are discussed, with the opportunities and challenges of the individual features summarized. Studies on the new non-backwards compatible Radio Access Technology, as well as the new channel models for higher frequency bands are also covered. The presented Spectrum Toolbox is considered as a baseline for the introduction of the new air interface framework towards 5G ecosystem in the context of future mobile networks enhancements.

Keywords: 3GPP evolution, 5G, LTE-A Pro, spectrum management, Spectrum Toolbox, WRC-15.

Received on 15 May 2016, accepted on 20 August 2016, published on 23 February 2017

Copyright © 2017 M. Szydelko and M. Dryjanski, licensed to EAI. This is an open access article distributed under the terms of the Creative Commons Attribution licence (http://creativecommons.org/licenses/by/3.0/), which permits unlimited use, distribution and reproduction in any medium so long as the original work is properly cited.

doi: 10.4108/eai.23-2-2017.152184

1. Introduction

The ever-increasing mobile data demand in the cellular networks is expected to cover growing variety of applications ranging from Mobile Broadband (MBB) to the Internet-of-Things (IoT) and vehicular communications. This calls for more spectrum resources and for novel spectrum access schemes providing higher flexibility of the radio resources allocation. This in turn will increase the overall complexity of the radio resources management (RRM) in the mobile networks. Recent 3GPP Rel-13/14 standardization within the Radio Access Networks (RAN) group, and discussions during 3GPP workshops on "5G RAN" and on the Licensed-Assisted Access (LAA), gave clear indication of the raising requirements for further spectrum allocation flexibility improvements.

Different spectrum bands ranging from 450MHz up to 100GHz, covering licensed, unlicensed and licensed-shared allocations, together with various spectrum access methods

and optimization techniques create a complex spectrum landscape.

To address and classify various aspects of such a landscape, this article presents the Spectrum Toolbox, which serves as a guide through spectrum-related solutions that are already available or being currently studied within global standardization bodies. The Spectrum Toolbox analysis covers:

- Frequency bands overview,
- Spectrum aggregation mechanisms,
- Spectrum licensing,
- Duplexing schemes,
- Spectrum sharing,
- Spectrum refarming techniques.

Based on the 3GPP RAN standardization status^{\dagger}, a brief introduction to the available solutions is presented, focusing on LTE and WLAN radio technologies and related spectrum



^{*}Corresponding author. Email: michal.szydelko@movilo.net

[†] As of 2016/04

aspects with an outlook on further 3GPP standards development towards 5G.

The remainder of this article is organized as follows: after a brief introduction on selected radio access standardization and regulatory events, section 3 outlines an overview of the 3GPP solutions for spectrum access techniques, classifying Spectrum Toolbox elements. In section 4, a discussion on the potential future standardization development directions of the Spectrum Toolbox is presented, followed by the final conclusions in section 5.

2. Setting up the scene for Spectrum Toolbox discussion

This chapter presents outcomes of recent radio access standardization and regulatory events, including LAA workshop, "5G RAN" workshop, and World Radio Conference (WRC-15). These discussions set up the scene for the evaluation of Spectrum Toolbox, covered in the following sections.

2.1. 3GPP LAA workshop

3GPP RAN workshop on the Licensed-Assisted Access collected inputs from various unlicensed spectrum stakeholders, including IEEE802 committee, Wi-Fi Alliance (WFA), Wireless Broadband Alliance (WBA), and from the regulatory bodies' representatives [1]. The goal of the workshop was to strengthen the technical collaboration, especially in the areas of coexistence evaluation for the unlicensed Industrial, Scientific and Medical (ISM) bands among different actors and to follow up with the finalization of the LAA feature in the 3GPP specifications. The main conclusions of the workshop were related to the Listen Before Talk (LBT) mechanism, which provides fair coexistence between LTE and WLAN users within 5GHz ISM band. Coexistence testing and performance requirements definitions discussion was also started, focusing on DL-only operation of LAA scheme within 3GPP Rel-13 timeframe[‡].

2.2. 5G RAN-related workshops

3GPP workshop on "5G RAN" development directions collected ideas and requirements on the next generation mobile networks, including 5G timeline feasibility discussion [2]. In terms of spectrum allocations for 5G, below 6GHz spectrum and millimeter wave (mmW) spectrum bands were discussed for new, non-backward compatible 5G Radio Access Technology (RAT) denoted as NR (i.e. New Radio of 5G). NR will be developed in parallel to the evolution of LTE-Advanced Pro[§] in the coming 3GPP releases. As a facilitator for the technical feasibility studies and performance benchmarks, work on the mmW channel models will have to be concluded first in Rel-14 study item [3], covering spectrum bands ranging from 6GHz to up to 100GHz^{**}.

During early 2016, another 3GPP RAN workshop on channel model for frequency in the range of 6-100GHz was held. Number of technical agreements related to the channel modeling was reached, related to such aspects as:

- Channel model calibration methods,
- Line-of-Sight (LOS) probability,
- UE rotation motion,
- Building penetration loss,
- Atmospheric loss,
- Foliage loss,
- Ground reflection,
- Dynamic blockage aspects, and many more.

Additionally, the 3GPP has recognized channel modeling work performed in the other standardization bodies, as well as in the related European "*Horizon 2020*" research projects like METIS, MiWEBA, and mmMagic^{††}.

Table 1. WRC-15 decisions on spectrum allocation for 4G mobile services [4]

Frequency bands	Geographical distribution	Spectrum availability
470-694/698 MHz	Some APAC and American countries	Auction in the USA
694-790 MHz	Global band, now including EMEA	60 MHz
1427-1518 MHz	Global band, in most countries	91 MHz
3300-3400 MHz	Global band, not Europe/North America	100 MHz
3400-3600 MHz	Global band, in most countries	200 MHz
3600-3700 MHz	Global band, not Africa/some APAC	100 MHz
4800-4990 MHz	Some APAC and American countries	190 MHz

[‡] UL LAA to be covered in Enhanced LAA (eLAA) Rel-14 work item.

[§] LTE-Advanced Pro defined as LTE evolution in Rel-13 and beyond.

** 5G RAT will be defined for both below and above 6GHz spectrum.

^{††} Projects details: <u>https://5g-ppp.eu/5g-ppp-phase-1-projects/</u>



2.3. WRC-15 conference

WRC-15 conference aimed to allocate new frequency bands for mobile services, ranging from road safety to global flight tracking use cases [4]. New spectrum allocation was agreed for MBB communication services in L-band (i.e. 1427-1518MHz), and in C-band (i.e. 3.4–3.6GHz). More detailed WRC-15 spectrum allocation is presented in Table 1.

During this conference, a decision on the spectrum agenda studies for the next WRC-19 conference was also taken, aiming at identification of the 5G frequency bands above 6GHz. In these studies, the following spectrum bands are to be taken into consideration:

24.25-27.5GHz, 31.8-33.4GHz, 37-43.5GHz, 45.5-50.2GHz, 50.4-52.6GHz, 66-76GHz, 81-86GHz

Furthermore, it was decided that the broadcasting and mobile industry players in Europe have to conclude on the opportunity of MBB technologies adaptation for future terrestrial TV requirements, while using TV UHF band (i.e. 470-694MHz). The consensus on this issue has to be reached until WRC-23 conference.

3. Spectrum Toolbox

The increasing amount of the available spectrum resources, equipped with a number of the spectrum access technologies, provides a complicated system to operate with a complex coordination of the resources among RAN nodes. Figure 1 presents an example of the Heterogeneous Network (HetNet) comprising of macro- and Small Cell (SC) layers, accompanied with various spectrum access techniques, including Carrier Aggregation (CA) and Dual Connectivity (DC). It utilizes both, licensed and unlicensed spectrum.

Spectrum Toolbox covers the available frequency bands, spectrum aggregation mechanisms, licensing and duplexing schemes, and spectrum sharing and refarming techniques. Table 2 presents the detailed overview of the Spectrum Toolbox evolution over the LTE releases, while the following sections elaborate on the individual areas presented therein.

Table 2. Spectrum Too	olbox evolution across LTE releases:
existing solutions, ongoing Study	Items, and future concepts for 5G discussions

3GPP release	LTE:	LTE-A:	LTE-A Pro:	5G phase I: Rel-15
	Rel-8, 9	Rel-10, 11, 12	Rel-13, 14	5G phase II: Rel-16
Frequency bands [GHz]	0.7, 0.8, 1.8, 2.1, 2.3- 2.4, 2.5-2.6GHz	0.45 (Brazil), Digital Dividend, 1.5, 3.4-3.8GHz	5GHz ISM; WRC-15 bands	New bands below 6GHz for 5G RAT; mmW: 6-100GHz; WRC-15/19 bands
Spectrum aggregation	Single Carrier (1.4-20MHz), symmetric DL/UL	Dual Connectivity, CA variants: -up to 5CC, -intra-/ inter-band, -(non)-continuous, -FDD and/or TDD -Co-located, RRH; -asymmetric DL/UL	Massive CA (up to 32CC), LAA (5GHz), LWA, eLWA, SDL for CA: 2.3-2.4GHz	Multi-Connectivity with asymmetric DL/UL, SDL for CA: 700MHz and 2.5-2.6GHz, Lean carrier
Spectrum licensing schemes	Licensed spectrum only	Licensed, Carrier WiFi	Licensed, Unlicensed, DL LAA, LWA, LSA, eLWA	Co-existence of: exclusive licensed, shared license-exemp spectrum, enhanced LAA (DL+UL)
Duplexing schemes	Separate FDD, TDD	FDD and TDD (CA-based), elMTA	FDD Flexible Duplex	Full Duplex, Additional DL-only TDI configurations
Sharing schemes	Static schemes (MOCN, MORAN)	Static schemes (MOCN, MORAN)	RSE, LSA	LSA (new bands), SC sharing, SCaaS, spectrum trading, Cognitive Radio
Spectrum refarming	Static	Static	Dynamic, DSA, MRAT Joint Coordination	Fully dynamic, opportunistic, Cognitiv Radio

* 3GPP introduces frequency bands and CA band combinations in a release independent manner. Per-release breakdown presented in Table 2 is only to describe 3GPP standard's evolution.

** Network sharing and spectrum sharing schemes presented.

CC – Component Carrier, DSA – Dynamic Spectrum Access, eIMTA – enhanced Interference Mitigation & Traffic Adaptation, LSA – License-Shared Access, (e)LWA – (enhanced) LTE-WiFi Aggregation, MOCN – Multi-Operator Core Network, MORAN – Multi-Operator RAN, RRH – Remote Radio Head, RSE – RAN Sharing Enhancements, SCaaS – Small Cells as a Service, SDL – Supplemental Downlink



3.1. Frequency bands

List of the current 3GPP spectrum bands for E-UTRA is presented below [5]. Due to the complex nature of the country-, and market-specific spectrum bands allocation, the following compilation is limited only to presentation of the general spectrum bands without detailed geographical distinctions (all values are in GHz):

- FDD: 0.45, 0.7, 0.8, 0.9, 1.5, 1.8, 1.9, 2.1, 2.3, 2.6, 3.5
- TDD: 0.7, 1.8, 1.9, 2.0, 2.6, 2.3-2.4, 2.5-2.7, 3.4-3.8

Detailed E-UTRA spectrum bands arrangement is presented in the Figure 2, including different duplex modes, depicting Supplemental DL (SDL) carriers, and highlighting bands with the reversed DL/UL channels arrangement.

In the case of spectrum bands for the IEEE 802.11 technologies, unlicensed frequency bands are identified and summarized in Table 3.

As can be seen, LTE currently covers spectrum bands up to 4GHz, while Wi-Fi is already standardized to operate within unlicensed part of the mmW spectrum, e.g. 60GHz band in case of WiGig standard. As already mentioned in the previous chapter, 5G is expected to bring the operation within much wider range of spectrum bands covering frequencies of up to 100GHz in both licensed and unlicensed variants.

3.2. Channel bandwidths

Baseline LTE standard (i.e. 3GPP Rel-8) was defined as an OFDMA^{‡‡} system supporting a single carrier with various predefined channel bandwidths (BW) in the range of 1.4 - 20MHz, i.e. 1.4, 3, 5, 10, 15, 20.

flexibility was agreed [6], with the aim to investigate further channel allocation flexibility enhancements to improve the spectrum utilization. This work is prompted by the fact, that in some countries, the channel arrangement plans results in a sub-optimal spectrum blocks allocations for mobile network operators, not corresponding to the nominal LTE Rel-8 channel BW variants. This can also happen in the case of spectrum refarming from GSM/UMTS to LTE (spectrum refarming is discussed in section 3.7). As claimed in [6], LTE non-compliant spectrum availability across regions is significantly varying resulting with the following spectrum blocks, e.g. 1.8, 2.0, 2.2, 4.4, 4.6, 6, 6.2, 7.8, 7.0, 8.0, 11, 14, 18, 19 [MHz]. To address spectrum utilization in the LTE non-compliant spectrum blocks, it was proposed to study potential introduction of the generic radio framework. It should enable the system's operation in any spectrum blocks of sizes larger than 1.4MHz and smaller than 20MHz. The described channel flexibility study refers to the previously considered concepts, such as New Carrier Type (NCT), or carrier segment with their respective RF impact analyses.

Recently, 3GPP Rel-14 study on the LTE bandwidth

3.3 Spectrum aggregation techniques

In order to go beyond the spectrum availability offered by a single-carrier LTE as outlined in previous section, Rel-10 LTE-Advanced introduced CA feature to aggregate multiple Component Carriers (CC) with the use of MAC layer scheduling. Up to 5CC were allowed by Rel-10 where each

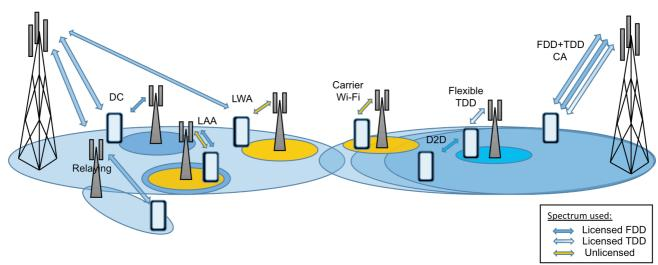


Figure 1. Spectrum toolbox landscape in HetNet

^{‡‡} OFDMA used for LTE DL. For LTE UL, Single Carrier FDMA is used.



 $D2D-Device\mbox{-to-Device}$

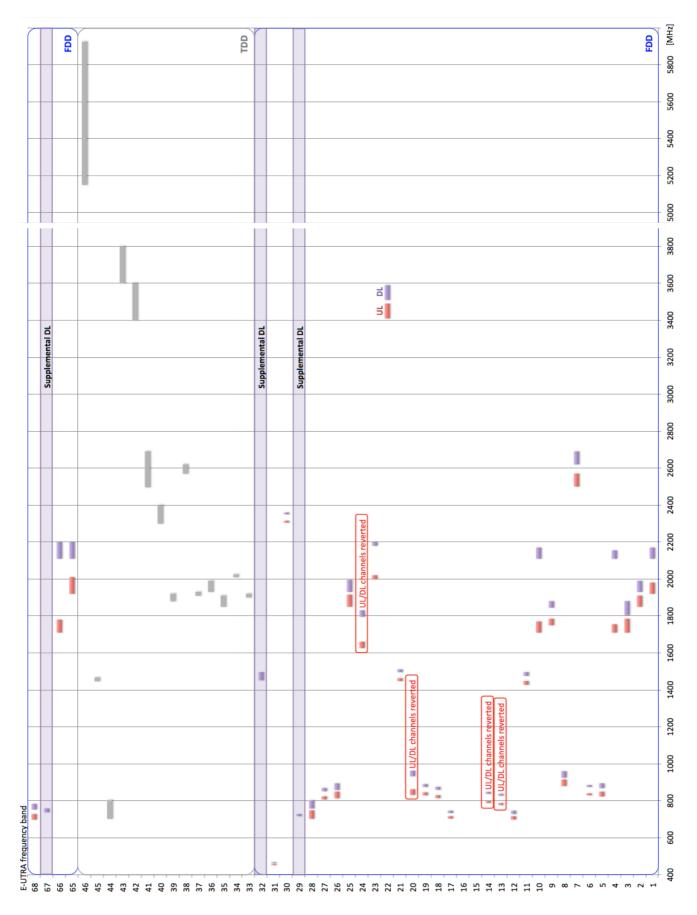


Figure 2. E-UTRA frequency bands allocation chart



Protocol	Release date	Frequency band [GHz]	Channel bandwidth [MHz]
802.11	1997.06	2.4	22
802.11 a	1999.09	3.7*; 5	20
802.11 b	1999.09	2.4	22
802.11 g	2003.06	2.4	20
802.11 n	2009.10	2.4 / 5	20, 40
802.11 ac	2013.12	5	20, 40, 80, 160
802.11 ad	2012.12	60	2160
802.11 ah	~2016	0.9	1, 2, 4, 8, 16
802.11 aj	~2016	45 / 60	540, 1080
802.11 ax	~2016	2.4 / 5	80, 160
802.11 ay	~2017	60	8000

Table 3. IEEE802.11 spectrum bands breakdown for 802.11 protocol variants

* Licensed 3.7GHz band; allowed by FCC in the USA

individual CC is reusing the Rel-8 numerology for the BW size to allow backward compatibility. Thus, the overall theoretical maximum aggregated spectrum bandwidth summed up to 100MHz with intra-band consecutive, non-consecutive, or inter-band CA options. Different component carriers allocation for the UL and DL could reflect the expected traffic demand by the use of non-symmetrical configurations (e.g. 3DL CC, 1UL CC). In addition, CA introduced concepts of the Primary Cell (PCell) and Secondary Cell (SCell), where the former is used for signaling and user data purposes, and the latter serves for the user data only to increase the overall user's throughput.

In terms of deployment scenarios, CA was standardized for either intra-site or inter-site^{§§} scenarios, based on the ideal backhaul due to the CA timing requirements on scheduling. In further releases, more flexibility in terms of the spectrum arrangement was allowed by joint aggregation of TDD- and FDD-based component carriers mixing.

Unpaired spectrum variant further improving the interband FDD CA operation was provided with the SDL concept, which allows addition of an unpaired^{***} DL carrier to the CA scheme. So far, there is limited number of SDL carriers standardized for the following bands:

- L-band SDL (i.e. 1452-1496 MHz, previously used for broadcasting services) as defined in [7],
- SDL for 717—728MHz band.

The discussion continues to introduce the harmonized European SDL band in the 738-758MHz range, and to enable SDL in the 2.6GHz band [8, 9]. The already standardized SDL bands are depicted in Figure 2.

Even though 5CC Carrier Aggregation configuration was specified already in Rel-10, the highest CA configuration standardized for specific spectrum bands combination so far considers "only" up to 4 frequency bands for 4 component carriers [6], e.g.:

- FDD only [MHz]:
- 1900, 2100, 2300 + 700 SDL • FDD + TDD [MHz]:
- (2100, 1800, 800) FDD + 3500 TDD

Lately, a work on the 5CC configuration for Carrier Aggregation has been started within Rel-13 for 5DL/1UL combination [10].

Significant change in the spectrum aggregation management was possible through the aggregation of different carriers with the use of Rel-12 Dual Connectivity (DC) feature. With DC, the spectrum is aggregated in intersite scenario, where a macro-cell serves as a mobility anchor (using the so called Primary Cell Group, PCG) whereas the additional radio link provided by Small Cell acts as a local capacity booster (i.e. Secondary Cell Group, SCG). This feature facilitates Control Plane/User Plane (CP/UP) split, in order to reduce the signaling overhead, reduce the number of handovers, and to improve mobile users' experience. CP/UP split enables to switch the UP links among the available SCs, whereas the user's context (CP) is maintained by the overlay macro-cell. In contrary to CA, DC scheme uses concept of the Split Bearer, where instead of aggregating MAC layer transport blocks, the PDCP Packet Data Units (PDUs) are combined, thus omitting the requirement for low allowing non-ideal backhaul for latency and SC connectivity.

Rel-13 extends the spectrum aggregation mechanisms towards the higher number of the aggregated bands and towards the use of unlicensed spectrum for mobile networking. Massive CA enables to use up to 32CCs and thus theoretically provides up to 640MHz of aggregated bandwidth for a single device, while still fulfilling backwards compatibility with LTE Rel-8 channel bandwidths.



^{§§} Based on RRH deployments using fibre for ideal backhaul.

^{****} Unpaired DL carrier - an FDD mode, where there is no

accompanied/symmetric UL carrier. In this case, feedback in UL needs to be provided via the other UL carrier.

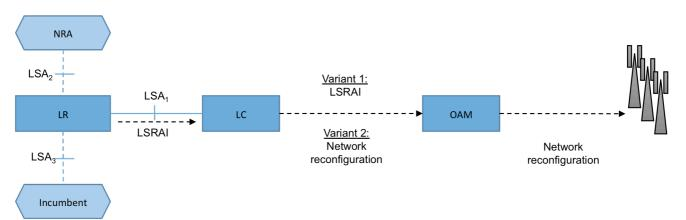


Figure 3. Two variants for LTE RAN network elements reconfiguration under LSA scheme [14, 15]

Referring to the CA band combinations defined in 3GPP, it can be observed, that most of the CA band combinations are DL focused, i.e. more CC are allocated for the DL traffic, than for the UL, e.g. 3 DL CC and 1 UL CC. This can be motivated by DL-heavy applications putting requirements on more network capacity for DL. Moreover, a typical UE can support only 1 or 2 UL CCs. In case of TDD bands, such CA arrangement could lead to problems for channel reciprocity exploitation. This is due to UE limitations in the number of supported UL CCs, i.e. smaller number of UL carriers can be aggregated, than DL carriers. In consequence some of TDD carriers with DL transmission, could not have UL transmission with SRS reference signals for the channel estimation, and therefore the channel reciprocity could not be exploited. This limitation could be highly visible, if we consider the 32 CC-version of CA, where the large portion of CC's are provided in TDD bands.

Thus, to overcome the above TDD issue, a work item called *SRS Carrier base Switching for LTE* [11] has been agreed for Rel-14. It aims to introduce fast carrier switching to and among TDD UL component carriers to allow the SRS transmission on those TDD carriers. Specifically, CC used for the SRS transmission corresponds to the CC available for PDSCH, and the UE has fewer CCs available for PUSCH. Furthermore, this work will cover also the SRS signalling reduction techniques, similar to Lean Carrier or NCT concepts.

In terms of unlicensed spectrum, LAA and LTE-WiFi Aggregation (LWA)^{†††} are provided as features to utilize it in mobile networks. LAA aggregates the licensed LTE carrier (serving as a mobility and signaling anchor - PCell) with SCell using the new LTE frame format over the unlicensed 5GHz ISM band^{‡‡‡}. Similarly, in the case of LWA scheme, the Carrier Wi-Fi is serving as a capacity booster counterpart using the radio level integration for uniform user experience provisioning over the WiFi. In LWA, UE is configured by the eNB to utilize radio resources of LTE and WLAN.

As LWA standardized within Rel-13 considers DL-only operation, an enhanced LWA (eLWA) is proposed within Rel-14 [12] to overcome this limitation and builds on the already existing LWA framework. The new features envisioned for this enhancement include:

- Addition of UL transmission via WLAN (including bearer split),
- Support for e.g. 60GHz and for PDCP optimizations for increased data rates,
- SON-related features for WLANs under eNB coverage (e.g. Automatic Neighbor Relation).

Another LTE-WLAN interworking mode is called *RAN Controlled LTE WLAN Interworking* (RCLWI), defining LTE-controlled bi-directional traffic steering between LTE and WLAN. In RCLWI, LTE may send steering commands to the UE in order to perform traffic offloading to WLAN. LWA and RCLWI interworking schemes are supported in collocated, as well as in non-collocated scenarios (i.e. ideal backhaul, or non-ideal backhaul between eNB and WLAN Access Point (AP), respectively).

3.4. Spectrum licensing schemes

Licensed spectrum allocation per Mobile Network Operator (MNO) is the basic principle for the mobile networks operation, requiring acquisition of the spectrum license. However, an unlicensed spectrum usage was considered already in 3GPP Rel-8, where the Access Network Discovery and Selection Function (ANDSF) was introduced for the traffic offload to e.g. Carrier Wi-Fi AP's. This technique was not very popular, but the traffic offloading evolution continued in subsequent 3GPP releases.

As already mentioned in the previous section, the 3GPP has introduced LAA, an unlicensed spectrum access scheme, which became a hot topic among the 3GPP, WFA and IEEE. ISM spectrum usage was considered under the LWA or RCLWI schemes. To enhance the integration of unlicensed



 $^{^{\}dagger\dagger\dagger}$ All spectrum access and spectrum aggregation schemes have

deployment related limitations, which are not discussed in this paper, e.g. LWA and LAA are applicable mostly for Small Cells scenarios.

^{‡‡‡} Other LTE-based access schemes using ISM spectrum: LTE-U – downlink-only radio access with Carrier Sensing Adaptive Transmission (CSAT) for fairness assurance; MuLTEfire – LTE-based technology without licensed PCell anchor proposed by Nokia and Qualcomm.

spectrum into mobile networks, the *Unlicensed Spectrum Offloading System* (USOS) work was also agreed for Rel-14. It aims to define service requirements to enable an MNO to understand unlicensed spectrum usage and to allow for its accounting for network planning and charging purposes.

Furthermore, the new spectrum sharing scheme for 2.3-2.4 GHz band was introduced, based on the ETSI Reconfigurable Radio Systems (RRS) work [13], called License Shared Access (LSA, or Authorized Shared Access, ASA). LSA allows spectrum owners (i.e. Incumbents) to share their radio resources with other market players (i.e. LSA Licensees), enabling QoS support within a shared band. QoS support is achieved by the use of protection measures such as geographical exclusion, or restriction zones, within which the Incumbent's receivers will not be subject to interference caused by LSA Licensees. 3GPP studied LSA access in Rel-13 [14], looking into architectural aspects of ETSI's concept for global solution provisioning, covering required information flows for static and semistatic spectrum sharing scenarios. Two alternatives for OAM based spectrum usage reconfigurations are available within the LSA architecture model to handle the LSA Spectrum Resource Availability Information (LSRAI) exchange over the LSA₁ interface (see Figure 3), namely direct provisioning of LSRAI or providing network reconfiguration. LSA Repository (LR) entity stores information describing the Incumbent's usage and protection requirements. LR allows National Regulatory Authority (NRA) to monitor the LSA operation. LSA Controller (LC) is located within the licensee's domain, allowing the licensee to obtain the LSA spectrum availability information from the LR. LC interacts with the LSA Licensee's mobile network to support mapping of the spectrum availability information into appropriate radio nodes configurations.

3.5. Duplexing schemes

Duplexing schemes for the LTE system correspond to either FDD or TDD, with pre-defined duplex-specific spectrum bands [5]. The initial Rel-8 TDD frame configurations included multiple settings for different UL and DL traffic ratios, ranging from UL heavy 2:2:6^{§§§} up to DL heavy 8:1:1, within 10ms radio frame, to be configured in a semi-static manner. However, TD-LTE frame setup modification requires careful inter-site coordination to avoid major interference problems, e.g. in case of inter-site configuration, where UL and DL transmission is present in the same subframe from the neighboring access nodes.

Based on the TDD frame configurations described above, their dynamic adaptation for a HetNet scenario was introduced in Rel-12 with the introduction of the *enhanced Interference Management and Traffic Adaptation* (eIMTA) feature. eIMTA enables on-the-fly changes of the TDD configuration based on instantaneous DL:UL traffic demand ratio in the particular cell. This feature was mainly foreseen for Small Cell deployments in 3.5GHz band. In such scenario, DL-UL interference should not be an issue, since a SC with low transmit power, and operating on high frequency band is considered to be well isolated from the potential neighboring interferers (unless, dense deployment of SCs is considered), and it is not expected to deploy macro cells on such high frequency bands^{*****}.

Furthermore, TDD frame configurations were discussed within Rel-13 to be further extended with additional DL-heavy and DL-only frame formats to support 9:1:0 and 10:0:0 options [16], but this study was left for standardization in future releases.

With the introduction of CA, TDD or FDD spectrum aggregation was possible. In case of FDD bands aggregation, it was possible to have a different number of the DL and UL CCs (e.g. refer to the SDL concept provided in section 3.3); in the case of TDD spectrum aggregation, number of carriers (and their bandwidths) obviously has to be the same for DL and UL due to the nature of TDD. Further evolution of CA configurations came with the aggregation of FDD and TDD component carriers, enabling greater flexibility in the spectrum arrangements for the operators having both, FDD and TDD spectrum licenses. In such a scenario, PCell could be either FDD, or TDD (with the limit for the cross-carrier scheduling originating from the TDD PCell). One particular use case considers FDD based PCell, with the RRH based SCell using TDD.

Flexible duplex feature for the FDD E-UTRA bands was also proposed during Rel-13 discussions [17]. It aimed to provide more efficient handling of the asymmetric traffic load between DL and UL, going beyond static resource allocation for both link directions, by permitting DL transmission to originate from the underutilized FDD UL frequency bands. Study on the flexible duplex was not concluded yet, but based on negative feedback received from regulatory bodies, it seems that the option of flexible duplex for FDD bands might not reach the normative phase of standardization.

3.6. Spectrum sharing schemes

According to the basic definition of spectrum sharing^{††††}, some of the techniques described in the previous chapters could be considered as belonging to the spectrum sharing mechanisms, e.g. LAA as a spectrum access method, or LSA as a spectrum licensing method.

This section focuses on the recent developments in the area of shared spectrum access improvements, in the form of Rel-13 RAN Sharing Enhancements (RSE) work [18]. RSE treats on the RAN sharing, however it is closely related to spectrum sharing. It improves the legacy inter-operator sharing schemes, where previously there was no knowledge



^{§§§} DL:Sp:UL; Sp - Special subframe

^{****} However, 3.5GHz based rooftop macro sites were considered in Japan, based on the inter-site coordination for interference management purposes.

^{††††} Spectrum sharing: simultaneous usage of the particular frequency band by the number of independent systems, or users.

on how much capacity the other participating operator is using. RSE feature is addressing the following aspects:

- Allocation of the shared RAN resources based on the proportion of the assigned resource usage for each participating operator,
- Ability to monitor the usage of shared resources,
- Allowing on-demand capacity negotiations,
- Load balancing while respecting the agreed shares of resources,
- Selective OAM access for the participating operators.

RSE is under the development for each of the following radio technologies: GSM, UTMS [19] and LTE. In the case of GSM, it is becoming an interesting improvement for some markets, where it is already expected, that there will be a single shared GSM network (to support legacy devices) for all competing operators. At the same time, each MNO will own its individual 4G network using extra 2G spectrum resources by the means of dynamic refarming.

RSE functionality is expected to be particularly important in case of HetNets, including dense deployment of SCs for hotspots. In the authors' opinion, SC sharing will become an enabler for fruitful deployments of future networks in mature markets, where shortage of the access nodes' sites in dense environments will become a bottleneck.

3.7. Spectrum refarming and Multi-RAT coordination

Along the mobile networks evolution from 1G analogue systems up to today's LTE-A Pro cellular networks, underlying spectrum regulations and standardization have been evolving to provide sufficient amount of market-, and RAT-specific frequency bands for the mobile operators. With the new radio technologies becoming more spectrally efficient than the previous RAT generations and with an ever-increasing demand for the more licensed bands, the spectrum refarming comes as a natural solution to enable releasing of the legacy spectrum bands. Static approach to the spectrum refarming, where reuse of the 2G spectrum for the LTE services is allowed after 2G license expiration, is not too attractive, as market-specific spectrum licenses might have been granted for long periods (e.g. 20 years). Moreover, the static spectrum refarming has another drawback, i.e. the requirement of legacy RAT's devices lead-out. Thus, the evolution in spectrum refarming domain already includes dynamic methods, and ultimately shifts towards Cognitive Radio-based mechanisms.

So far, one promising method for dynamic spectrum refarming is being standardized under *Multi-RAT Joint Coordination* framework [20, 21]. This concept utilizes *Dynamic Spectrum Access* (DSA) scheme^{‡‡‡‡}, where the collocated LTE and GSM systems use the dedicated bandwidth parts, whose sizes depends on the actual traffic

demand in each of those radio networks. This method is based on the temporal traffic statistics, e.g. when GSM load on Traffic Channel is low, LTE is allowed to use shared GSM/LTE part of the spectrum.

As an evolution of the studies on coordinated resources utilization in MRAT Joint Coordination, study on HSPA and LTE Joint Operation [22] has been approved for Rel-14. Considering the support of voice services in Packet Switched (PS) based LTE, and its reliance on the Circuit Switched (CS) Fallback (CSFB) to the UMTS network being a common mechanism, it is expected that such setup of parallel CS- and LTE PS-based voice services will take a while. This example cooperation mechanism poses a significant restriction from the user's point of view, who is allowed to use radio resources from a single RAT (and single channel quality), at a time. In such case, a user can camp and access one RAT and be scheduled to perform inter-RAT mobility procedures for load balancing or overload prevention, etc. Therefore, it was proposed to study solution that allows tighter inter-RAT integration, where voice services are provided via wide-area UMTS network, while high data rates can be provided via LTE. In other words, CS is provided via UMTS and PS via LTE, in parallel. This approach is an alternative way to the spectrum refarming, given the fact that the data traffic in some HSPA networks is still increasing.

4. Future evolution directions

To provide a qualitative comparison of the Spectrum Toolbox' elements, an analysis of their potentials and challenges is presented in Table 4. Considering the above solutions and the emerging standardization of 5G, the presented Spectrum Toolbox is expected to be further enhanced with the new technology elements. Thus, it will become even more complex, but it will also provide more flexibility in the spectrum allocation. Because of that, Spectrum Toolbox will have to be more adaptive and automated, evolving towards cognitive mechanisms, equipped with self-learning and self-optimization solutions.

Some of the 3GPP studies and work items considered for Rel-14 discussion, are indicating future evolution directions, as briefly summarized below:

- *Enhanced LAA* (eLAA) extends the existing LAA scheme with UL consideration to enable full DC-like capabilities for unlicensed spectrum [23].
- SDL carriers to be defined for 2570-2620MHz band for TDD or for unpaired DL within SDL framework [9].
- *Lean Carrier* concept (after being initially rejected in Rel-12) is gaining attention again [25]. It is supposed to inherit from LAA radio frame, where most of the legacy PHY-layer information (including cell specific reference signals) is sent only when needed. By doing so, in case of low/medium network load conditions, the interference level caused by transmission of signaling is decreased, and the eNB power amplifiers can be switched to deep-sleep-mode in order to save energy.



^{‡‡‡‡} Also studied in FP7 SEMAFOUR project [24].

Furthermore, to enable easy integration with the existing system, it is proposed to provide the lean carrier with the possibility to be toggled to the legacy LTE frame when needed e.g., to serve as a legacy SCell.

- *Multi-connectivity* [26] is expected to enhance DC, by providing multiple radio links for a UE in two following options: first option considers a configuration of multiple radio links per UE, where only limited, selected set of radio links is active at any given moment. Alternatively, all of the configured multiple radio links could be active.
- To improve the spectrum utilization within existing system, two study items are proposed for Rel-14, namely: *enabling light connection via signaling reduction* [27] and *study on latency reduction* [28] for LTE. Both of them bring ideas of addressing 5G use cases already within LTE-Advanced Pro. The former focuses on the user-centric mobility approach to decrease handover-related signaling and a new intermediate RRC state for keeping UE context alive during short active/inactive transitions. The latter aims at decreasing UP latency via PHY layer optimizations. Among them, shortening TTI down to a single E-UTRA OFDMA symbol and more resource efficient UL scheduling timing are the most interesting ones.

More advanced and novel areas of the "Towards 5G" RAN aspects include: adoption of the high frequency bands, support for full duplex, and definition of the *Unified Air Interface* (UAI):

- New frequency bands in the range of mmWave bands have been considered for local capacity boosting and to serve as dynamic backhaul/fronthaul solutions, where the standardization starts by studying the appropriate channel models (mentioned in section 2.2).
- Full duplex provides the possibility to improve spectral efficiency by utilizing a single, un-paired band for simultaneous transmission and reception (i.e. without splitting the time slots onto DL and UL) possible through the use of advanced receivers.
- UAI should handle multiple different traffic types and incorporate their requirements into a single radio frame design utilizing different frame parts (e.g. in the frequency domain) with different waveform parameters and access schemes. For example, small data packets transmitted by MTC devices can be sent in a contention-based manner, whereas MBB data is sent in synchronized scheduled manner [29].

All the above provides a Spectrum Toolbox that includes a wide set of bands ranging from 450MHz up to 100GHz with the licensed and unlicensed spectrum, covering different licensing options, as well as different access schemes, BW aggregation mechanisms, duplexing schemes and RATs. On top of that, 5G requirements target tight integration of all these elements to unify the operation of the next generation mobile systems and to provide the possibility to adapt to different use cases and scenarios that will further complicate the overall mobile systems landscape.

3GPP has already initiated work on "5G" Air Interface under the umbrella of Rel-14 within study item on *New Radio Access Technology* [30] that to large extent will cover the presented Spectrum Toolbox. To be more specific, according to the study item description, the NR radio is expected to:

- Cover frequencies to up to 100GHz,
- Act as a framework jointly addressing all use cases including: enhanced Mobile Broadband, massive MTC and ultra-reliable communications,
- Should be forward compatible to enable easy introduction of new features,
- Should be tightly integrated with LTE and make interworking with Wi-Fi possible,
- Should enable operation in licensed, licensed-shared and license-assisted bands.

5. Summary and conclusions

The aim of this article is to present the set of the already available and currently studied spectrum access techniques, considered as an enabler for the 5G pre-standardization discussions within 3GPP Rel-14. Based on the performed analysis and as indicated in [31], the authors are convinced that the ongoing 5G-related debates should already address all the possible spectrum resources, while considering various licensing schemes. A unified approach to the complex problem of RRM is an enabler for the spectrumefficient future mobile networks. This is due to the fact, that the unified approach to RRM is still considered to be a missing piece in the current multi-RAT mobile networks. In order to make an efficient usage of the new spectrum licensing schemes possible (like LSA), considering scenarios which are evolving towards Ultra Dense Networks (UDN), the radio resources coordination shall be addressed on multiple levels, namely inter-MNO, inter-RAT, inter-site, inter-layer, inter-band dimensions. To achieve this, it is already obvious that the high level flexibility in the RF domain will be required. Additionally, a high level of "programmability" of the baseband units will be needed, relying on Software Defined Radio (SDR), leading to the dynamic spectrum access. On top of that, the overall design of future networks should natively incorporate SON engines, to manage the network towards a unified user experience provided across multiple converged radio access technologies. By looking onto the latest 3GPP study on the New Radio targeting the specification of 5G, it can be easily deducted that it covers the Spectrum Toolbox described in this article. Therefore, the authors believe that the material presented above will help the readers to navigate through the already complicated spectrum access landscape.



Feature	Advantages and opportunities	Disadvantages and challenges
Carrier Aggregation	 Improves user throughput and cell capacity Possibility to aggregate different spectrum bands Extension beyond single carrier allocation MAC layer management 	 Not possible to aggregate spectrum in non-ideal backhaul RRH deployments Scheduler complexity (CA and non-CA users) Multiple market-specific CA band combinations
Massive Carrier	Extension up to 32 CCs	Complex management
Aggregation	 Enables to acquire multitude of bands and BWs to increase capacity and mix licensed with unlicensed bands 	 Complex management Complexity of RF chains UE support to be limiting factor
Supplemental Downlink	 Possibility to adapt aggregated capacity to the required DL/UL demand Aggregation and management on MAC 	 Feature limited by the available SDL-specific bands CA-based operation only
Dual	 Adds spectrum aggregation opportunity 	Not possible to allocate resources on MAC
Connectivity	 for non-ideal backhaul inter-site Enables CP / UP split Possible to combine with CA Enables extension to aggregate 	 Not possible to anotate resources on MAC level May have problems at anchor cell boundary due to both Macro and SC change Requires an additional scheduler
	multi-RAT aggregation on PDCP level	
Multi Connectivity	 Extension of DC for UDN Enabler for mmW bands support due to blocking problems (mobility anchors) Reduces the impact of throughput decrease at macro cell boundary by the use of "make-before-break" concept 	Complex management
LTE-WiFi	Enables to aggregate multiple-RATs	Requires carrier WiFi access nodes
Aggregation	 Use of free unlicensed spectrum Enables use of widely available technology Most terminals support WiFi already 	 deployment Requires additional scheduler at PDCP level Doesn't support interference management in ISM bands
License Assisted Access	 Use of free unlicensed spectrum Improves Return Over Investment (ROI) Most terminals support WiFi bands already 	 Doesn't support interference management in ISM bands Fair spectrum sharing with WiFi required Lower spectral efficiency than in licensed
Dynamic Spectrum Access	 Enable easy on-demand spectrum refarming Possibility to adjust capacity to actual demand in a dynamical manner Limits guardband gaps that are imposed by static refarming 	 bands Gains limited by the amount of the legacy spectrum to be refarmed (i.e. 2G and/or 3G)
FDD	 Easier resources management due to decoupled DL and UL (separate schedulers) Interference management less complex than TDD (at UE side) 	 In case of non-symmetrical DL/UL traffic, non-optimal spectrum resources allocation
TDD	 Improves spectral efficiency in case of non-symmetrical traffic between DL/UL Allows channel reciprocity for channel estimation 	 Not possible to dynamically adapt DL/UL share to traffic demand Requires inter-site coordination for interference avoidance
eIMTA	 Enables dynamic on-demand UL/DL adaptation of resources allocation Boosts TDD advantages 	 Requires isolation between cells for DL/UL interference avoidance Requires proper site coordination in case wher SCs are not isolated Application to high frequency bands (due to ce isolation requirement)

Table 4. Advantages and challenges of the Spectrum Toolbox features



Feature	Advantages and opportunities	Disadvantages and challenges
Full Duplex	High spectral efficiencyIndependency of DL/UL traffic share	 Implementation and receiver complexity Interference management complexity Non-backward compatible terminals
Flexible bandwidth	 Improves refarming of legacy bands Improves granularity of individual spectrum blocks for aggregation 	 No gains for legacy devices Additional mechanisms needed to support legacy UEs
Sub-6GHz spectrum	 Wide area access (lower bands) NLOS operation possible Good for high mobility (lower bands) 	 Limited availability (most bands highly occupied) Fragmented spectrum chunks (lack of large contiguous spectrum blocks) Limited use of Massive MIMO due to antenna form factors (both BS and UE side)
mmWave spectrum	 Availability of large contiguous spectrum chunks Enables use of Massive MIMO due to small antenna elements sizes 	 Short range only (depending on scenario) Severe blocking effects New channel models required LOS only operation
Unified Air Interface	 Flexible use of frequency bands PHY adaptation to traffic demand Possibility to incorporate different waveforms parameters 	 High complexity Limited gains for legacy devices
RAN Sharing Enhancements	 Enables on-demand capacity negotiation between operators Semi-dynamic approach for adapting spectrum portion share to traffic demands between operators Shared resources usage monitoring 	 Sharing arrangement parties are licensees Not fully dynamic mechanism
Licensed Shared Access	 Possibility to use licensed spectrum on a shared manner with other players/licensees Improved spectrum usage Possibility to adapt the required capacity to traffic demand on a per-Tx basis 	 Limited to certain bands Semi-dynamic behaviour, not possible to adapt spectrum availability in a highly dynamic manner in case of fast changes of traffic within Small Cell
Small Cell sharing (SCaaS)	 Decouples infrastructure provider (e.g. real estate owner) from MNO Infrastructure cost sharing Dynamic use of spectrum adapting to traffic demand Multi-RAT compatible 	 Lack of control of the infrastructure Inter-MNO coordination for congestion situation

References

- 3GPP, "Report of 3GPP RAN workshop on Licensed-Assisted Access (LAA)", (2015)
- [2] D. Flore, "RAN workshop on 5G: Chairman Summary", 3GPP RAN, RWS-150073, (2015)
- [3] 3GPP, RP-151606, "Study on channel model for frequency spectrum above 6 GHz", (2015)
- [4] Ericsson, "ITU WRC-15 summary", (2015)
- [5] 3GPP, TS36.104, "Base Station (BS) radio transmission and reception", v13.1.0, (2015)
- [6] 3GPP, RP-160681, "LTE bandwidth flexibility enhancements", (2016)
- [7] 3GPP, TR37.814, "L-band for Supplemental Downlink", (2014)
- [8] 3GPP, RP-152042, "TR 36.895 v1.0.0 European 700 Supplemental Downlink band (738-758 MHz) in E-UTRA", (2015)

- [9] 3GPP, RP-152004, "LTE FDD 2.6 GHz SDL band (2570-2620 MHz)", (2015)
- [10] 3GPP, RP-151671, "LTE Advanced inter-band CA Rel-14 for 5DL/1UL", (2015)
- [11] 3GPP, RP-160676, "SRS Carrier based Switching for LTE", (2016)
- [12] 3GPP, RP-160600, "New Work Item on enhanced LWA", (2016)
- [13] ETSI 103 154, "System requirements for operation of Mobile Broadband Systems in the 2 300 MHz - 2 400 MHz band under LSA", v1.1.1, (2014)
- [14] 3GPP, TR32.855, "Study on OAM support for LSA", v0.4.0, (2015)
- [15] 3GPP, SP-150056, "Study on OAM support for LSA", (2015)
- [16] 3GPP, RP-142248, "Study on possible additional configuration for LTE TDD", (2015)
- [17] 3GPP, RP-150470, "Study on regulatory aspects for flexible duplex for E-UTRAN", (2015)



- [18] 3GPP, RP-130330, "RAN Sharing Enhancements", (2015)
- [19] 3GPP, SP-140637, "GERAN UTRAN Sharing Enhancements", (2014)
- [20] 3GPP, RP-150417, "Study on Multi-RAT Joint Coordination", (2015)
- [21] 3GPP, TR37.870, "Study on Multi-RAT joint coordination", (2015)
- [22] 3GPP, RP-160571, "Study on HSPA and LTE Joint Operation", (2016)
- [23] 3GPP, RP-151978, "New Work Item on enhanced LAA for LTE", (2015)
- [24] 3GPP, RP-151889, "LTE bandwidth flexibility enhancements", (2015)
- [25] 3GPP, RP-151982, "New Work Item on Lean Carrier for LTE", (2015)
- [26] 3GPP, RP-151791, "Enhancements for densely deployed small cells in LTE", (2015)
- [27] 3GPP, RP-160540, "Signalling reduction to enable light connection for LTE", (2016)
- [28] 3GPP, RP-150465, "Study on Latency reduction techniques for LTE", (2016)
- [29] G. Wunder, et. al, "5GNOW: Non-Orthogonal, Asynchronous Waveforms for Future Mobile Applications", Communications Magazine, (2014)
- [30] 3GPP, RP-160671, "Study on NR New Radio Access Technology", (2016)
- [31] M. Szydelko, M. Dryjanski, "Spectrum Toolbox Survey: Evolution Towards 5G", Proc. The Eleventh EAI International Conference on Cognitive Radio Oriented Wireless Networks (CROWNCOM), Grenoble, France, (2016)

